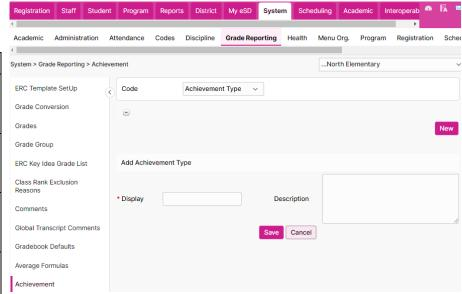
## Science Investigations in eSchoolData - Setup

## Set up Achievement Module for required Science Investigations – Building Level Setup

- 1. System>Grade Reporting>Achievement
- 2. Under Code: Achievement Type, Click New
- Enter Science Investigation Name in Display Field and Description (Ref: <u>Science Investigation Memo NYSED</u>)

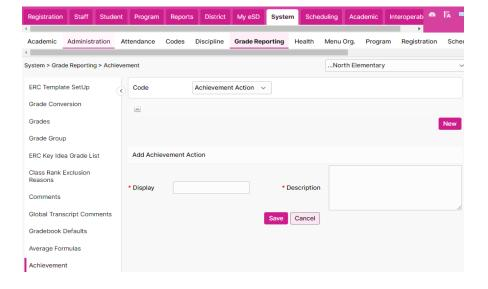
Elementary (Grades 3-5)	Intermediate – Middle (Grades 6-8)
Sci Investigations: Elem - Structure	Sci Investigations: Inter - Structures
and Properties of Matter: What's in	and Properties of Matter: All Mixed
the Bag? (PE: 5-PS1-4)	Up (PE: MS-PS1-8)
Sci Investigations: Elem - Weather	Sci Investigations: Inter - Energy:
and Climate: Cloud in a Bottle (PE: 3-	Cool It! (PE: MS-PS3-4)
ESS2-3)	
Sci Investigations: Elem - Energy:	Sci Investigations: Inter - Weather
Light It Up (PE: 4-PS3-4)	and Climate: Air Mass Matters (MS-
	ESS2-5)
Sci Investigations: Elem - Life Cycles	Sci Investigations: Inter - Structure
and Traits: Circle of Life (PE: 3-LS1-1)	Function and Information
	Processing: It's Alive? (MS-LS1-1)



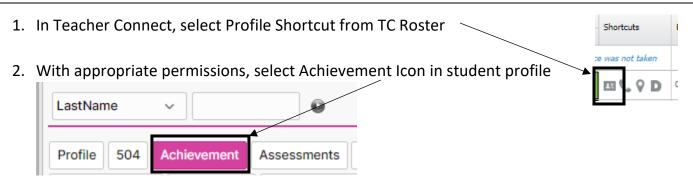
- 4. Click Save
- 5. Repeat for all investigations per building.

Tip: Do not add Intermediate-Middle Investigations to Elementary Buildings or Elementary Investigations to Intermediate-Middle Buildings

- 6. Under Code: Achievement Action, Click New
- 7. Enter separate entries for Completed and Not Completed
- 8. Click Save



## Science Investigations in eSchoolData - Teacher Entry



- 3. Click New
- 4. Enter Achievement based on Science Investigation
- 5. Enter Achievement Date (Date of Science Investigation Completed)
- Achievement

  Add Achievement

  Add Achievement

  \*Achievement

  Action

  \*Achievement

  Action

  Parents Notified

  Completion

  Comments

  Comments

  Print on Transcript

  desired

  Action

  Print on Transcript

  Print on Transcript

  Description

  Action

  \*Achievement Date

  \*Action Date

  \*Action Date

  \*Achievement Dat
- 8. Click Save

Science Investigations will stay on Student Profile under Achievement Tab for teachers in future years to review



## 'Science Investigations in eSchoolData - Permissions

- 1. System>Administration>Group Maintenance
- 2. Find desired group
- 3. Menu Level Permissions>Multi Tab Controls

l. 5.	a. Select Achievement Save Permission Group Copy down to desired buildings
	Menu Level Permissions  Select Menus:  Registration Staff Student Program  Reports District My eSD System  Scheduling Academic Multi Tab Controls Interoperability
	<ul> <li>Multi Tab Controls</li> <li>✓ Multi Tab Controls</li> <li>✓ Student Profile Menu (Multi Tab Control)</li> <li>✓ Profile</li> <li>✓ 504</li> <li>✓ Achievement </li> <li>✓ Assessments</li> <li>Attendance Report</li> <li>Buses</li> <li>Course Requests</li> <li>✓ Daily Attendance</li> <li>✓ Discipline</li> <li>ERC</li> <li>Fees</li> <li>Field Trips</li> <li>Groups</li> <li>Guidance Journal</li> <li>Health</li> <li>IEP</li> <li>Lockers</li> <li>Performance Maps</li> </ul>